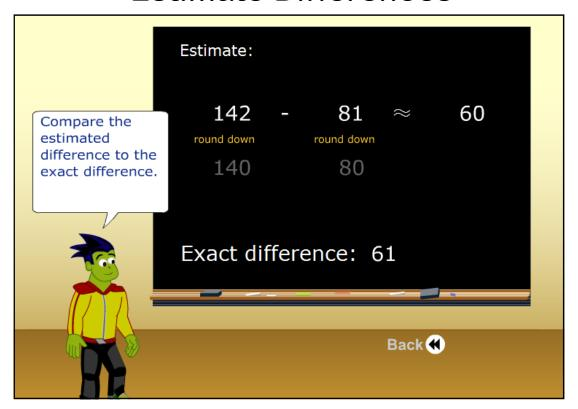
Estimate Differences



Description


In this activity, students round numbers to estimate their difference. *This activity is non adaptive.*

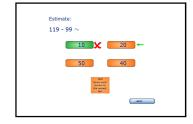
Teaching Hints

Use the visualization to show students that an estimation can be obtained by rounding each number to its greatest place value. Ask students to work out the exact difference on their calculator and compare it with their estimation.

Activities







Example

Correct Answer

Incorrect Answer